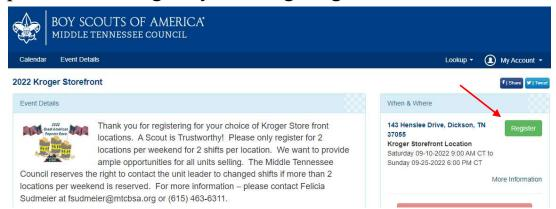
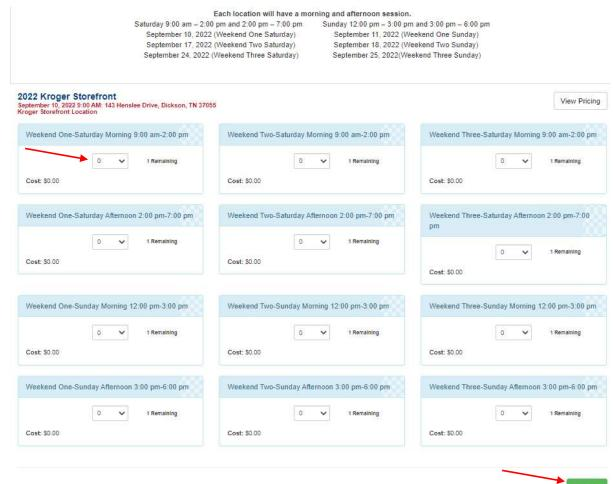
Kroger Sign Up Instructions

- 1. Go to mtcbsa.org/popcorn
- 2. Click on link above dates for Kroger Sign Up
- **3.** On the event page you will choose your location (locations ordered by address) from the options on the right by clicking "register"

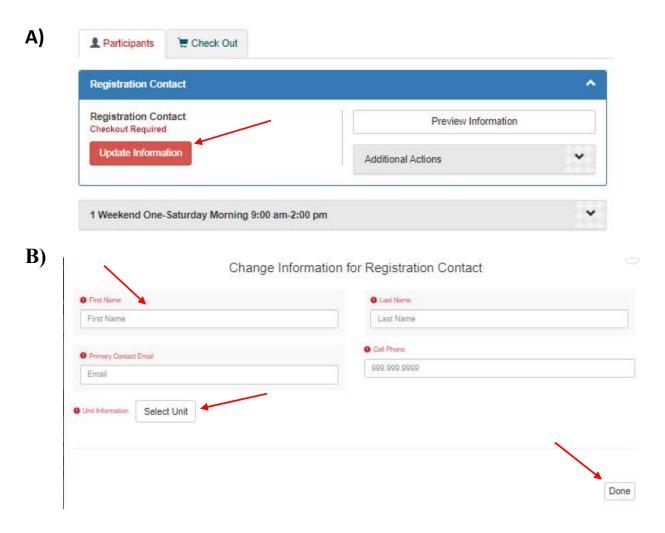
(You do not need to make an account and can continue as guest)



- **4.** There will be 12 shifts to choose from. You can refer to the top for dates and times of each weekend.
- shifts you want by using the dropdown menu on those spots and choosing 1. Then you will click "register" at bottom.



6. On the next page you will click on "Update Information" and fill out contact information and select unit. Once you have entered contact information and selected your unit you will click done.



7. Once this is done you will click "proceed to checkout" on right hand side and then you will be done. You will receive an email confirmation.

